BIOLOGY (Code No. 044) Classes XI (2024-25)

The present curriculum provides the students with updated concepts along with an extended exposure to contemporary areas of the subject. The curriculum also aims at emphasizing the underlying principles that are common to animals, plants and microorganisms as well as highlighting the relationship of Biology with other areas of knowledge. The format allows a simple, clear, sequential flow of concepts. It relates the study of biology to real life through the developments in use of technology. It links the discoveries and innovations in biology to everyday life such as environment, industry, health and agriculture. The updated curriculum also focuses on understanding and application of scientific principles, while ensuring that ample opportunities and scope for learning and appreciating basic concepts continue to be available within its framework. The prescribed syllabus is expected to:

- promote understanding of basic principles of Biology
- encourage learning of emerging knowledge and its relevance to individual and society
- promote rational/scientific attitude towards issues related to population, environment and development
- enhance awareness about environmental issues, problems and their appropriate solutions
- create awareness amongst the learners about diversity in the living organisms and developing respect for other living beings
- appreciate that the most complex biological phenomena are built on essentially simpleprocesses

It is expected that the students would get an exposure to various branches of Biology in the curriculum in a more contextual and systematic manner as they study its various units.

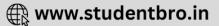
BIOLOGY (Code No. 044)COURSE STRUCTURE CLASS XI (2024 -25) (THEORY)

Time: 03 Hours

Max. Marks: 70

Unit	Title	Marks
I	Diversity of Living Organisms	15
II	Structural Organization in Plants and Animals	10
III	Cell: Structure and Function	15
IV	Plant Physiology	12
V	Human Physiology	18
	Total	70





Unit-I Diversity of Living Organisms

Chapter-1: The Living World

Biodiversity; Need for classification; three domains of life; taxonomy and systematics; conceptof species and taxonomical hierarchy; binomial nomenclature

Chapter-2: Biological Classification

Five kingdom classification; Salient features and classification of Monera, Protista and Fungi into major groups; Lichens, Viruses and Viroids.

Chapter-3: Plant Kingdom

Classification of plants into major groups; Salient and distinguishing features and a few examples of Algae, Bryophyta, Pteridophyta, Gymnospermae (Topics excluded – Angiosperms, Plant Life Cycle and Alternation of Generations)

Chapter-4: Animal Kingdom

Salient features and classification of animals, non-chordates up to phyla level and chordates up to class level (salient features and at a few examples of each category). (No live animals or specimen should be displayed.)

Unit-II Structural Organization in Plants and Animals

Chapter-5: Morphology of Flowering Plants

Morphology of different parts of flowering plants: root, stem, leaf, inflorescence, flower, fruit and seed. Description of family Solanaceae

Chapter-6: Anatomy of Flowering Plants

Anatomy and functions of tissue systems in dicots and monocots.

Chapter-7: Structural Organisation in Animals

Morphology, Anatomy and functions of different systems (digestive, circulatory, respiratory, nervous and reproductive) of frog.

Unit-III Cell: Structure and Function

Chapter-8: Cell-The Unit of Life

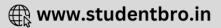
Cell theory and cell as the basic unit of life, structure of prokaryotic and eukaryotic cells; Plant cell and animal cell; cell envelope; cell membrane, cell wall; cell organelles - structure and function; endomembrane system, endoplasmic reticulum, golgi bodies, lysosomes, vacuoles, mitochondria, ribosomes, plastids, microbodies; cytoskeleton, cilia, flagella, centrioles (ultrastructure and function); nucleus.

Chapter-9: Biomolecules

Chemical constituents of living cells: biomolecules, structure and function of proteins, carbohydrates, lipids, and nucleic acids; Enzyme - types, properties, enzyme action. (Topics excluded: Nature of Bond Linking Monomers in a Polymer, Dynamic State of Body Constituents Concept of Metabolism, Metabolic Basis of Living, The Living State)

Get More Learning Materials Here : 📕





Chapter-10: Cell Cycle and Cell Division

Cell cycle, mitosis, meiosis and their significance

Unit-IV Plant Physiology

Chapter-13: Photosynthesis in Higher Plants

Photosynthesis as a means of autotrophic nutrition; site of photosynthesis, pigments involved in photosynthesis (elementary idea); photochemical and biosynthetic phases of photosynthesis; cyclic and non-cyclic photophosphorylation; chemiosmotic hypothesis; photorespiration; C3 and C4 pathways; factors affecting photosynthesis.

Chapter-14: Respiration in Plants

Exchange of gases; cellular respiration - glycolysis, fermentation (anaerobic), TCA cycle and electron transport system (aerobic); energy relations - number of ATP molecules generated; amphibolic pathways; respiratory quotient.

Chapter-15: Plant - Growth and Development

Seed germination; phases of plant growth and plant growth rate; conditions of growth; differentiation, dedifferentiation and redifferentiation; sequence of developmental processes in a plant cell; plant growth regulators - auxin, gibberellin, cytokinin, ethylene, ABA.

Unit-V Human Physiology

Chapter-17: Breathing and Exchange of Gases

Respiratory organs in animals (recall only); Respiratory system in humans; mechanism of breathing and its regulation in humans - exchange of gases, transport of gases and regulation of respiration, respiratory volume; disorders related to respiration - asthma, emphysema, occupational respiratory disorders.

Chapter-18: Body Fluids and Circulation

Composition of blood, blood groups, coagulation of blood; composition of lymph and its function; human circulatory system - Structure of human heart and blood vessels; cardiac cycle, cardiac output, ECG; double circulation; regulation of cardiac activity; disorders of circulatory system - hypertension, coronary artery disease, angina pectoris, heart failure.

Chapter-19: Excretory Products and their Elimination

Modes of excretion - ammonotelism, ureotelism, uricotelism; human excretory system – structure and function; urine formation, osmoregulation; regulation of kidney function - renin - angiotensin, atrial natriuretic factor, ADH and diabetes insipidus; role of other organs in excretion; disorders - uremia, renal failure, renal calculi, nephritis; dialysis and artificial kidney, kidney transplant.

Chapter-20: Locomotion and Movement

Types of movement - ciliary, flagellar, muscular; skeletal muscle, contractile proteins and musclecontraction; skeletal system and its functions; joints; disorders of muscular and skeletal systems - myasthenia gravis, tetany, muscular dystrophy, arthritis, osteoporosis, gout.

Chapter-21: Neural Control and Coordination

Neuron and nerves; Nervous system in humans - central nervous system; peripheral nervous system and visceral nervous system; generation and conduction of nerve impulse

CLICK HERE

>>

🕀 www.studentbro.in

Get More Learning Materials Here : 📕

Chapter-22: Chemical Coordination and Integration

Endocrine glands and hormones; human endocrine system - hypothalamus, pituitary, pineal, thyroid, parathyroid, adrenal, pancreas, gonads; mechanism of hormone action (elementary idea); role of hormones as messengers and regulators, hypo - and hyperactivity and related disorders; dwarfism, acromegaly, cretinism, goiter, exophthalmic goitre, diabetes, Addison's disease.

Note: Diseases related to all the human physiological systems to be taught in brief.

PRACTICALS

Time: 03 Hours

Max. Marks: 30

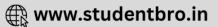
Evalua	Marks	
One Major Experiment Part A (B	5 Marks	
One Minor Experiment Part A (B	4 Marks	
Slide Preparation Part A (Exper	5 Marks	
Spotting Part B	7 Marks	
Practical Record + Viva Voce	(Credit to the student's work overthe academic session may be given)	4 Marks
Project Record + Viva Voce		5 Marks
Total		30 Marks

A: List of Experiments

- 1. Study and describe locally available common flowering plants, from family Solanaceae (Poaceae, Asteraceae or Brassicaceae can be substituted in case of particular geographical location) including dissection and display of floral whorls, anther and ovary to show number of chambers (floral formulae and floral diagrams), type of root (tap and adventitious); type of stem (herbaceous and woody); leaf (arrangement, shape, venation, simple and compound).
- 2. Preparation and study of T.S. of dicot and monocot roots and stems (primary).
- 3. Study of osmosis by potato osmometer.
- 4. Study of plasmolysis in epidermal peels (e.g. Rhoeo/lily leaves or flashy scale leaves of onion bulb).
- 5. Study of distribution of stomata on the upper and lower surfaces of leaves.
- 6. Comparative study of the rates of transpiration in the upper and lower surfaces of leaves.
- 7. Test for the presence of sugar, starch, proteins and fats in suitable plant and animalmaterials.
- 8. Separation of plant pigments through paper chromatography.

Get More Learning Materials Here : 📕



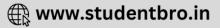


- 9. Study of the rate of respiration in flower buds/leaf tissue and germinating seeds.
- 10. Test for presence of urea in urine.
- 11. Test for presence of sugar in urine.
- 12. Test for presence of albumin in urine.
- 13. Test for presence of bile salts in urine.

B. Study and Observe the following (spotting):

- 1. Parts of a compound microscope.
- 2. Specimens/slides/models and identification with reasons Bacteria, *Oscillatoria, Spirogyra, Rhizopus*, mushroom, yeast, liverwort, moss, fern, pine, one monocotyledonousplant, one dicotyledonous plant and one lichen.
- 3. Virtual specimens/slides/models and identifying features of *Amoeba, Hydra,* liver fluke, *Ascaris*, leech, earthworm, prawn, silkworm, honey bee, snail, starfish, shark, rohu, frog, lizard, pigeon and rabbit.
- 4. Mitosis in onion root tip cells and animals cells (grasshopper) from permanent slides.
- 5. Different types of inflorescence (cymose and racemose).
- 6. Human skeleton and different types of joints with the help of virtual images/models only.





Practical Examination for Visually Impaired Students Class XI

Note: The 'Evaluation schemes' and 'General Guidelines' for visually impaired students asgiven for Class XII may be followed.

- A. Items for Identification/Familiarity with the apparatus /equipment /animal and plant material / chemicals for assessment in practicals (All experiments)
- **B.** Equipment compound microscope, test tube, petri dish, chromatography paper, chromatography chamber, beaker, scalpel

Chemical – alcohol

Models – Model of Human skeleton to show – Ball and socket joints of girdles and limbs, Rib cage, Honeycomb, Mollusc shell, Pigeon and Star fish, cockroach

Specimen/Fresh Material – mushroom, succulents such as *Aloe vera*/ kalenchoe, raisins, potatoes, seeds of monocot and dicot- maize and gram or any other plant, plants of Solanaceae - Brinjal, Petunia, any other

C. List of Practicals

- 1. Study locally available common flowering plants of the family Solanaceae and identify type of stem (Herbaceous or Woody), type of leaves (Compound or Simple).
- 2. Study the parts of a compound microscope- eye piece and objective lens, mirror, stage, coarse and fine adjustment knobs.
- 3. Differentiate between monocot and dicot plants on the basis of venation patterns.
- 4. Study the following parts of human skeleton (Model): Ball and socket joints of thighand shoulder
- 5. Rib cage
- 6. Study honeybee/butterfly, snail/sheik snail through shell, Starfish, Pigeon (throughmodels).
- 7. Identify the given specimen of a fungus mushroom, gymnosperm-pine cone
- 8. Identify and relate the experimental set up with the aim of experiment: For Potato Osmometer/endosmosis in raisins.

Note: The above practicals may be carried out in an experiential manner rather than only recordingobservations.

Prescribed Books:

- 1. Biology Class-XI, Published by NCERT
- 2. Other related books and manuals brought out by NCERT (including multimedia).



